

CLC Global Web version Manual

Contents

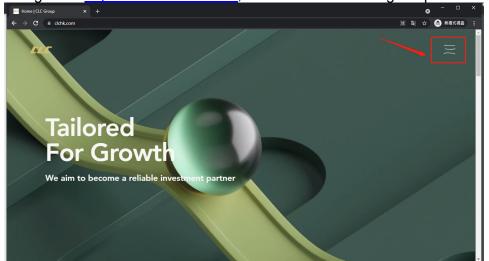
2 3
4
5
5
6
6
7
7

Updated on 29 October 2021




1. LOGIN

Navigate to https://www.clchk.com/, click the icon at the right top corner



Click 【Account Management】



- Enter 【Username】 and 【Password】
- Select [live]
- Press 【Login】 to enter the internet trading page



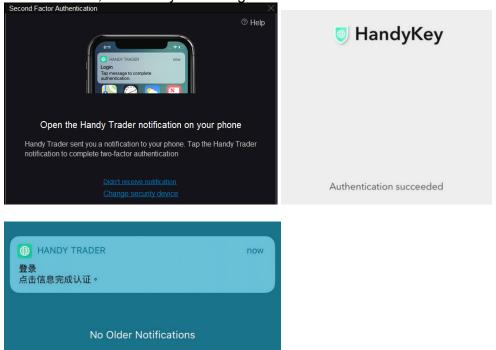
CLC Securities Limited

Unit 8506B, 85/F, International Commerce Centre, 1 Austin Road West, Tsim Sha Tsui, Hong Kong # +852 3153 1128 | www.clchk.com

The information contained in this document has not been independently verified and no representation or warranty expressed or implied is made as to, and no reliance should be placed on, the fairness, accuracy, completeness or correctness of this information or opinions contained herein. None of CLC Group or any of its affiliates or representatives shall have any liability whatsoever (in negligener or otherwise) for any loss howsoever arising from any use of this document or its content or otherwise arising in connection with this document. This document does not constitute an offer or invitation to purchase or subscribe for any shares and neither it nor any part of it shall form the basis of or be relied upon in connection with any contract or commitment whatsoever. Investment involves risks. The prices of securities fluctuate, sometimes dramatically and may become valueless. Investors should consider their own investment objectives and risk tolerance level before making any investment decision. This promotion has not been reviewed by the Securities and Futures Commission or any regulatory authority in Hong Kong.

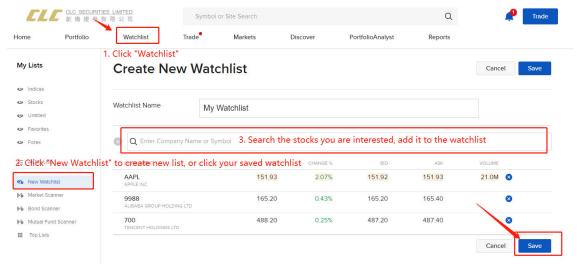


 Open the Handy Trader notification on your phone. Tap message to complete authentication, and then you can log in.



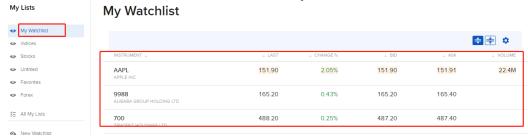
2. WATCHLIST

 Click [Watchlist], [New Watchlist] and add the stocks to customised watch list



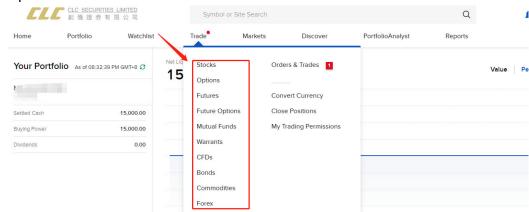


Overview of stocks' information will be on My Watchlist



3. ORDER

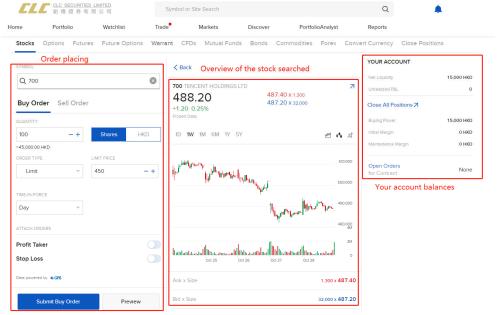
- In the 【Trade】 page, you can submit orders【Buy】 or 【Sell】
- The platform that covers a wide range of investment products including stock, option, futures, forex, fund, bond, warrant, structured product, commodity, Spread





3.1. BUY AND SELL ORDER

- Select [Buy Order] or [Sell Order] and enter the information below:
- Enter 【Symbol】, 【Quantity】, 【Limit Price】
- Click [Preview]



Remarks: Order will not be proceeded if the followings occur:

- I. Insufficient fund for trading
- II. The Order size is not correct

3.2. ORDER CONFIRMATION

- After click 【Preview】, the confirm page will pop up to show the order information
- Click [Submit Buy Order] or [Submit Sell Order]
- Click 【Accept】 to execute order

You are submitting an order without market data. We strongly recommend against this as it may result in erroneous and unexpected trades. Are you sure you want to submit this order?

Do not show this message again

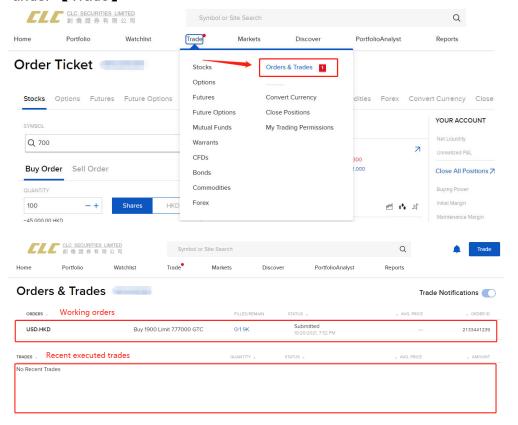
Decline

Accept



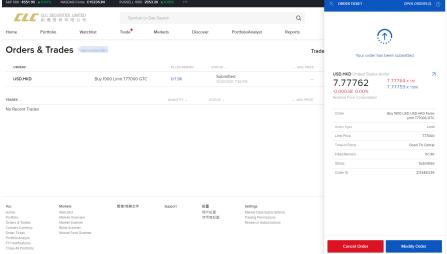
3.3. ORDER ENQUIRY

 You can review the working orders and details by clicking 【Orders & Trades】 under 【Trade】



3.4. ORDER CANCELLATION AND AMENDMENT

On Order page, you can cancel or amend a working order by clicking the order and select 【cancel order】 or 【modify order】 button

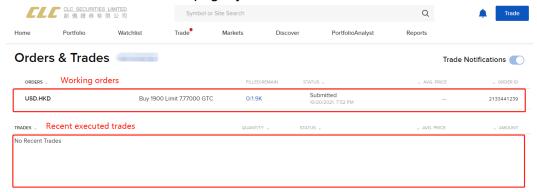


CLC Securities Limited



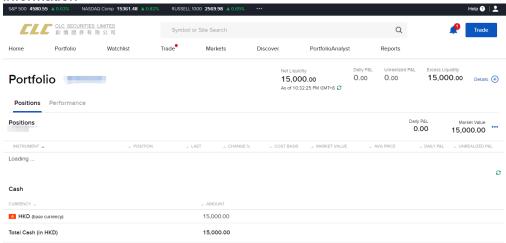
4. HISTORY ENQUIRY

On 【Orders & Trades】 page, you can view recent trades.



5. ACCOUNT PORTFOLIO

Click the 【Portfolio】 and 【Position】 to review the up-to-date account information



Please contact your AE or our Customer Services at (852) 3153 1128 if you have any questions.

~ THANK YOU ~